



FU-X/FS-X Technical Data Rider Seated Low Lift Pallet Trucks

FU-X 20

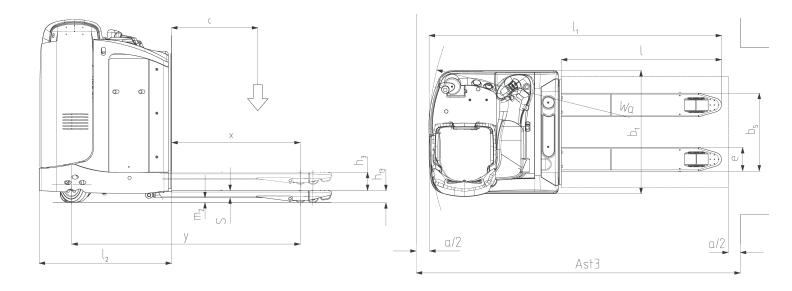
FS-X 33



This specification sheet to VDI Guidelines 2198 gives the technical figures for the standard truck. Different tyres, other masts, additional equipment etc. could give different figures.

	1.1	Manufacturer			STILL
S Characteristics	1.2	Manufacturer's model designation			FU-X 20
	1.3	Drive			Electric
	1.4	Type of control			Rider seated with steering wheel
	1.5	Capacity/load	Q	kg	2000
	1.6	Load centre	c	mm	See table
	1.8	Load distance	x	mm	See table
	1.9	Wheel base	V	mm	See table
	2.1	Weight (without battery)	<u> </u>	kg	777 ¹
Wheels Chassis Weights	2.2	Axle loading laden front/1	ear	kg	1372/1807 ²
	2.3	Axle loading unladen front/i		kg	967/212 ³
	3.1	Tyres			Vulkollan
	3.2		ont	mm	Ø 250 x 80 / 125 x 50
Cha	3.3		ear	mm	Ø 85 x 80
) <u>s</u>	3.5	Wheels, number (x = driven wheel) front/i			1x-2/4
hee	3.6		ont b ₁₀	mm	584.5
>	3.7		ear b ₁₁	mm	390
	4.4	Lift	hз	mm	120
İ	4.15	Height lowered	h ₁₃	mm	85
1	4.19	Overall length unladen	l ₁	mm	See table
Su	4.20	Length incl. fork back	12	mm	938
nsio	4.21	Overall width	b ₁	mm	886
Basic dimensions	4.22	Fork dimensions	s/e/l	mm	52/170/1150
);c	4.25	Overall fork width	b ₅	mm	560
Bas	4.32	Floor clearance centre of wheel base	m ₂	mm	153
	4.33	Working aisle width for pallet 1000 x 1200 crossways	A _{st3}		2165
	4.34	Working aisle width for pallet 800 x 1200 lengthways	A _{st3}	mm	2365 4
	4.35	Turning radius	Wa	mm	See table
Performance data	5.1	Travel speed laden/unla	en	km/h	9/12
anc	5.2	Lift speed laden/unla	en	m/s	0.073/0.127
l Pi	5.3	Lowering speed laden/unla	en	m/s	0.05/0.040
Per	5.10	Service brake			Electric
	6.1	Drive motor, rating S2 = 60 min		kW	3
gine	6.2	Hoist motor, rating at S3 = 15%		kW	2.2
Electric engine	6.3	Battery to British Standard/DIN 43531/35/36 A, B, C			DIN 43535 B
	6.4	Battery voltage, rated capacity C		V/Ah	24/360-640
	6.5	Battery weight (±5%)		kg	312/502
	6.6	Energy consumption according to VDI cycle		kWh/h	1.70
	8.1	Drive control			Electronic
Σ	8.4	Sound		dB(A)	<70

I	С	Х	у	lı .	Wa	A _{st3}
1150	600	910	1592	2088	1873	2363
1400	700	1159	1842	2338	2120	2561
1600	800	1359	2042	2538	2318	2759
1800	900	1359	2042	2738	2318	2959
2390	1200	1781	2464	3328	2734	3553



 $^{^{\}rm 1}$ Details related to the fork length I = 1150 mm $^{\rm 2}$ Incl. driver, with forks raised and battery type 4PzS 360 Ah

 $^{^{\}rm 3}$ Incl. driver, with forks lowered and battery type 4PzS 360 Ah

⁴ See table for other fork lengths

The STILL electric rider seated low lift pallet truck FU-X 20

Designed for high turnaround and efficient horizontal transport of goods up to 2000 kg. An overall width of 880 mm and compact design create conditions for the safe, fast and efficient transport of goods.

Driver's compartment

- Ergonomically laid out driver's compartment with individually adjustable Comfort seat.
- High driver comfort due to padded interior, integral storage compartments for working papers and utensils.
- The non-slip foot plate is damped by a gas spring and its height, which is smoothly adjustable through 120 mm, is adjusted by the driver at the push of a button.
- The ergonomically designed hand grip allows the driver to hold on safely when accelerating and braking.
- The controls are arranged within easy reach without changing the grip and are positively identifiable. The regulation of drive direction and travel speed is through a butterfly switch, the integral function buttons for the lift and lower movements ensure safe working with no chance of confusion.
- Display for battery discharge and work hours as standard.

Chassis

- Very good all round visibility and an optimum view of the fork tips thanks to the new type of rounded chassis contour.
- Robust, torsion free rigid steel frame, consisting of drive and lifting load section.
- A swivel element allows ideal access to the electrical components. Easy access for servicing reduces the maintenance work.
- Safe transport of loads due to automatic level compensation for the load wheels
- No deformation of the truck frame, constant ground contact even on uneven floors.
- Favourable weight distribution and reduced point loading due to the 4-wheel principle ideal for end storey work.
- Patented friction aids on the fork tips allow non-slip pallet handling.
- Skids under the fork tips facilitate driving over sills and also entering pallets from the side.

Steering

- Fully electric steering for 180° steering lock with no kick-back.
 A steering wheel diameter of only 120 mm with 41/2 steering turns guarantees quick and effortless steering. Dual safety due to redundant monitoring.
- The steering motor is protected from shocks on uneven surfaces by a safety coupling and connected to the steered wheel by low maintenance direct gearing.
- Automatic speed reduction when travelling round bends, providing high safety due to optimal driving characteristics. This makes it possible to transport loads safely at all times.

Drive unit

 A robust 3.0 kW 3-phase drive motor provides for quick spurts and powerful ramp travel. Best energy utilisation and high efficiency due to spur bevel gearing.

Hydraulics

- The hydraulic unit consists of a powerful 2.2 kW high efficiency pump motor, operated by a push button on the control panel.
- Automatic cut-out on reaching maximum lift provides overload protection for the hydraulic pump – energy saving and noise reducing.

Brakes

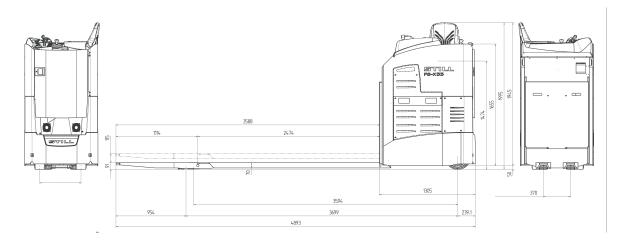
- Two independent braking systems.
- Generator braking when the butterfly switch is released or by changing the direction of travel guarantees soft braking. Here the drive unit acts as a generator and feeds the energy recovered back into the battery.
- Electro-magnetic brake as a parking brake or when the emergency off button is operated. It is possible to start on gradients without rolling back.
- Automatic brake monitoring by the ABS function and loaddependent braking regulation.

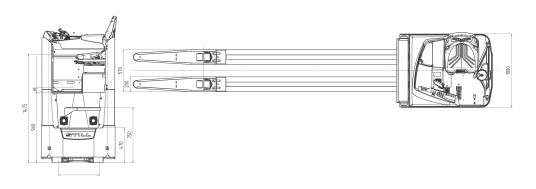
Battery

- Easy battery changes due to battery free lift and side roller track.
- High safety level due to 2-way locking system.

This specification sheet to VDI Guidelines 2198 gives the technical figures for the standard truck. Different tyres, other masts, additional equipment etc. could give different figures.

	1.1	Manufacturer			STILL
Characteristics	1.2	Manufacturer's model designation			FS-X 33
	1.3	Drive			Electric
	1.4	Operation			Rider seated
	1.5	Capacity/load	Q	kg	3300
	1.6	Load centre	С	mm	1800
	1.8	Load distance lowered/rai	sed x	mm	2634/2528
	1.9	Wheel base lowered/rai	sed y	mm	3700/3595
eigh	2.1	Truck weight (incl. battery)		kg	3560
	2.2	Axle loading laden drive end/load	end	kg	3450/3410
	2.3	Axle loading unladen drive end/load	end	kg	2790/770
s	3.1	Tyres drive end/load	end		Vulkollan
Wheels Chassis	3.2	Tyre size drive	end	mm	Ø 360 x 130
등	3.3	Tyre size load	end	mm	Ø 90 x 95
<u>s</u>	3.5	Wheels, number (x = driven wheel) drive end/load	end		2 x/4
Whe	3.6	Track width load	end b ₁₀	mm	370
	3.7	Track width drive	end b ₁₁	mm	562
	4.4	Lift	hз	mm	115
	4.8	Seat height	h ₇	mm	1474
	4.15	Height lowered	h ₁₃	mm	91
Suc	4.19	Overall length unladen	I ₁	mm	4893
Basic dimensions	4.20	Length incl. fork back	l ₂	mm	1305
l i	4.21	Overall width	b ₁	mm	1000
Sic 0	4.22	Fork dimensions	s/e/l	mm	70/200/3590
Ba	4.25	Overall fork width	b 5	mm	570
	4.32	Floor clearance centre of wheel base	m ₂	mm	21
	4.34	Working aisle width for pallet 800 x 1200 lengthways	Ast	mm	5093
	4.35	Turning radius	Wa	mm	3943
ata	5.1	Travel speed laden/unla	den	km/h	20.0/20.0
Performance data	5.2	Lift speed laden/unla	den	m/s	2.95/2.04
l man	5.3	Lowering speed laden/unla	den	m/s	1.60/2.10
ļ.	5.7	Gradeability laden/unla	den	%	8.0/13.0
Pe	5.10	Service brake			Generator
	6.1	Drive motor, rating S2 = 60 min		kW	2 x 6.5
gine	6.2	Hoist motor, rating at S3 = 15%		kW	2.0
l e	6.3	Battery to IEC 254-2; A, B, C no			no
Electric engine	6.4	Battery voltage, rated capacity C ₅		V/Ah	48/1000
	6.5	Battery weight ±5% (dependent on make)		kg	1560
	6.6	Energy consumption according to VDI cycle		kWh/h	4.17
=	8.1	Drive control			AC current
	8.2	Working pressure for attachments		bar	140
	8.4	Noise level, driver's ear		dB(A)	<70





Driver's compartment

- Roomy driver's compartment with adjustable controls and ample legroom.
- Adjustable height platform, individually adjustable to suit different physiques.
- Comfort driver's seat with individual weight and horizontal settings.
- Large area, open steps and hand grips on both sides make entry and exit easy.
- An optional arm rest to the left of the diver's seat provides an relaxed arm position for long runs.
- Individual storage thanks to large utensil compartments and versatile storage options.
- Easily visible LCD display with symbol and numeric displays of all operating states.

Steering

- The steering wheel located on the truck door allows optimal leg clearance. Quick horizontal and vertical setting for all driver physiques, gives the best ergonomics.
- Fully electric 360° steering for light and precise positioning.
- The variable steering ratio makes for smooth straight-ahead running due to an automatic increase in the number of turns when travelling straight ahead and a reduction when shunting.
- Directly geared, redundantly safeguarded steering safety system.
- A constant "9 o'clock position" of the steering wheel means stable, relaxed and safe straight ahead running even at high speeds.

Drives

- Thermal component isolation of the motors, controller and pump and motor unit for optimal temperature characteristics and the best service access.
- Maintenance-free drives for travelling and steering with energy recovery when braking. Two three-phase drives provide powerful acceleration and braking.
- Robust gearing design.

Brake system

Maximum safety due to 3-way braking system with ABS function.
 Maintenance-free, high efficiency generator braking system when the drive pedal is not actuated. Electro-magnetic brake as an emergency stop and parking brake. A brake regulator also comes into effect with increased braking, and prevents the wheels from locking.

Electrical equipment

- LCD display with automatic brightness control. Comfortable, operator friendly display of all operating states.
- Truck controller with 5 driving profiles. Parameters for travel speeds, acceleration and braking characteristics can be set independently of travel direction, individually to driver requirements, and to suit warehouse conditions.
- Electrical hoist cut-out protects the mechanism and the pump and motor unit.
- Speed regulation dependent on the steering angle
 (CSC Curve Speed Control). A high level of safety for less experienced drivers and fragile goods.

Battery

- Truck centre of gravity improved by 30% and driver's compartment enlarged by 25% thanks to a unique battery concept. This gives the highest stability and best performance on bends.
- Battery can be picked up from the side by forks ensuring simple battery changes with great safety.
- High availability thanks to battery capacities up to 1000 Ah.

Service

- Easy removal of the covers provides quick access for service of the major assemblies.
- Access to the controller is provided conveniently from the driver's compartment.
- No lifting components under the chassis.

Equipment overview

	Manufacturer	STILL	STILL
	Manufacturer's model designation	FU-X 20	FS-X 33
Ш	Rated capacity	2000 kg	3300 kg
	Comfort seat with hydraulic damping and weight and longitudinal adjustment	•	•
	Driver's seat with heater	-	0
	Driver's seat with leatherette seat	-	0
	Arm to the left of the driver's seat	-	0
Driver's compartment	Adjustable height footplate	•	•
	Electric thermostatically regulated foot heater	-	0
npa	Joystick for lifting/lowering, direction selection and horn	0	•
000	Multifunction control for lifting/lowering/direction selection and horn	•	-
er's	5 Driving profiles, selected by driver	-	•
Driv	Integral storage facilities, drink holder	-	•
	Display: Clear display of active operating states	-	•
	Combi-Instrument: Work hour meter and Battery state indicator	•	-
	Reading lamp	-	0
	Writing surface with clip	0	•
	Fully electric steering 360°	-	•
l ig	Fully electric steering 180°	•	-
Steering	Fully electric steering with reverse function	0	0
	Redundant steering safety system	•	•
	Smooth stepless acceleration to maximum speed	•	•
	Maintenance-free, totally enclosed drive unit	•	•
<u>_</u>	Speed reduction dependent on steering angle	•	•
Drive unit	Speed reduction dependent on load	•	-
ri V	Individual parameter setting facilities	•	•
	Integral flow and temperature sensors for function monitoring	•	•
	Electrical hoist cut-out	•	•
	Good Service access, simple diagnosis through central diagnostics interface	•	•
	Generator braking system	•	•
Brake	Energy recovery when braking	•	•
<u> </u>	ABS Brake function	•	•
	Electro-magnetic disc brake as parking brake and emergency stop	•	•
	Battery changing from the side with forklift truck	-	•
_	Battery changing from the side with roller track	•	-
Battery	Battery compartment for 360 Ah-560 Ah	•	-
Bat	Battery compartment for 930 Ah-1000 Ah	-	•
	Side battery cover	•	0
	Battery changing frame	0	-
	Various fork lengths	0	0
Additional equipment	Preparation for data terminal	0	0
	Wind shield on 3 sides, open towards the forks	-	0
	Cold store version	0	0
	Comfort cold store cab, heated	-	0
	PIN-Code access, keyless, with button	0	0
	FleetManager: access authorisation, shock detection, reports	0	0
	Acoustic driving warning signal (Digisound)	0	0

• Standard • Option - Not available







STILL Materials Handling Ltd

Aston Way

Leyland Preston

PR26 7UX

Tel.: +44 (0)845 603 6827

STILL Materials Handling Ltd

Jacks Way

Hill Barton

Business Park

Clyst St. Mary

Exeter

EX5 1FG

Tel.: +44 (0)345 603 6827

info@still.co.uk

For further information please visit:

www.still.co.uk



STILL is certified in the following areas: Quality management, occupational safety, environmental protection and energy management.

